

September 2021 Quarterly Exception Report on Service Performance Operational Plan 2021/22

Introduction

This is a report on progress in implementing the Operational Plan 2021/22 for the quarter ending 30 September 2021. It is structured by 16 key services and shows progress against measures, overall progress of projects including details of projects complete or behind schedule. A comprehensive report on all operational and capital reports will be provided in the December quarter.

Of the 199 projects, 94% were either progressing or completed (comprised of 91% of operational and 96% of capital projects). In total, four projects are completed. Council's target is for 80% of all projects to be completed or progressing on schedule by 30 June 2022.

Results for 36 performance measures are included. Overall 78% of targets have been met.

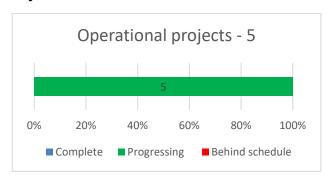
Performance at a glance Silver Member Status in the Sustainability Advantage Program -Awards and **NSW Government** recognition Winner LG Excellence Awards 2021 - People, Workforce, Wellbeing award - for our 'Making a Difference' Recognition Program LG Professionals NSW Exceeds the National Quality Standard - Manly Community Preschool assessed **Performance** measures 70% 10% 20% 30% 50% 80% 0% 40% 60% 90% 100% ■ Achieved ■ Approaching - within 5% of target ■ Behind Project progress **Project status:** overall 93% Operational 59 completed or progressing on schedule 125 Capital 10% 30% 50% 60% 80% 90% 100% ■ Progressing ■ Behind Schedule ■ Complete ■ Not proceeding

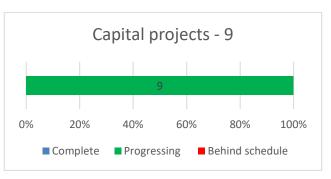
CONTENTS

Environment and Sustainability	4
Waste and Cleansing Services	
Kimbriki Resource Recovery Centre	6
Strategic Land Use Planning	7
Development Assessment	7
Environmental Compliance	
Parks and Recreation	g
Children's Services	10
Community Arts and Culture	11
Library Services	
Transport Traffic and Active Travel	
Economic Development, Events and Engagement	14
Property and Facilities	15
Governance and Assurance Services	
Customer Service	17
Corporate Support Services	18

Environment and Sustainability

Project status





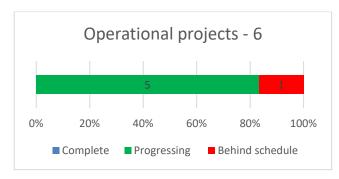
All operational projects and capital projects are on schedule for delivery.

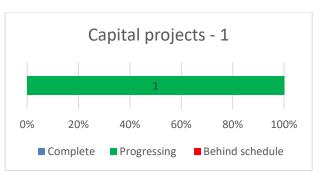
Performance	Target	Result
Scheduled active bushland management completed	80%	25%
Much of the planned works for the quarter were put on hold, as Bushfire Hazard Reduction works take precedence this season		
Results Key: Achieved Approaching < 5% of target	hind > 5% off to	arget

Workload	Result
No. sustainability education events	43
No. people attending sustainability education events	4,594
Gross pollutants removed from stormwater networks (tonnes)	137
No. DA referrals for assessment of environmental controls	847

Waste and Cleansing Services

Project status





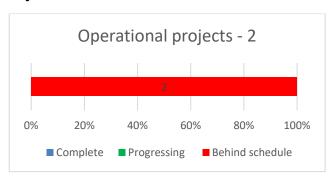
The majority of operational projects and the single capital project are on schedule for delivery. The operational project that is behind schedule is:

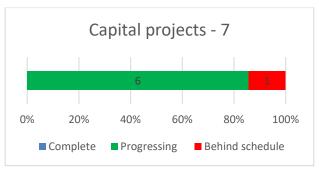
Review waste service and infrastructure for offshore communities' needs (operational) - This
project is on hold pending the outcome of contract negotiations.

Performance	Target	Result
Domestic waste and recycling services: Compliance with schedules	100%	100%
Reports of missed waste collection services	1%	0.6%
Results Key: ■ Achieved ■ Approaching < 5% of target ■ Behind > 5% off target		

Kimbriki Resource Recovery Centre

Project status





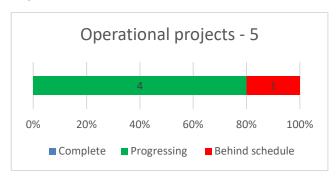
The majority of capital projects are on schedule for delivery. The operational projects and capital projects behind schedule are:

- Kimbriki Research and develop improved resource recovery (operational) Engineered Timber project delayed due to COVID-19 restrictions. Exploring opportunities to recycle solar panels. Awaiting test results of engineered nano-materials.
- Kimbriki Expand the sustainability hub and enhance social enterprise opportunities (operational) Project with Reverse Garbage social enterprise is on hold due to COVID-19.
- Kimbriki clean water diversion system (capital) This project diverts water around the waste site to
 protect water quality in groundwater and downstream. Minor delay while the design is being finalised
 and consent status being reviewed.

Performance	Target	Result	
Total waste from all sources diverted from land onsite	fill 82%	82%	
Waste diverted from landfill in the Mixed Waste section onsite from all sources	10%	7.5%	
Low diversion rate resulted from closure of Buy Back Centre and reduced recovery activities, due to COVID-19 restrictions			
Results Key: ■ Achieved ■ Approaching < 5% of target	■ Behind > 5% off ta	arget	

Strategic Land Use Planning

Project status



The majority of operational projects are on schedule for delivery. The operational project behind schedule is:

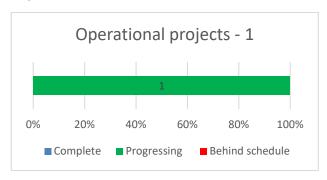
 Complete Brookvale Structure Planning and Rezoning (operational) - to revitalise Brookvale town centre - Awaiting direction on the impact of other land use planning projects that will affect the number of dwellings planned for Brookvale. This is anticipated to be resolved in the next month to allow this project to progress.

Development Assessment

Performance	Target	Result
Time for 90% of Development Applications, Modifications & Reviews to be determined (average no. days)	<u><</u> 75	44
Outstanding Development Applications, Modifications & Reviews older than 100 days (since application received)	< 20%	12%
Results Key: Achieved Approaching < 5% of target	hind > 5% off ta	arget

Environmental Compliance

Project status

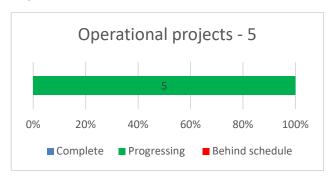


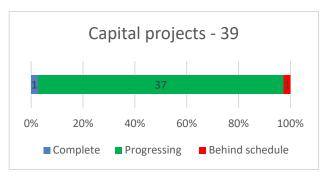
The operational project is on schedule for delivery.

Performance	Target	Result
Critical and high-risk public health inspections completed, in line with schedule	100%	0%
NSW Health Orders related to COVID-19 restrictions have meant only reported complaints have been investigated.		
Critical and high-risk retail food premises inspections completed, in line with schedule	100%	0%
NSW Health Orders related to COVID-19 restrictions have meant only reported complaints have been investigated.		

Parks and Recreation

Project status





All operational projects are on schedule for delivery. One capital project is complete and another is behind schedule:

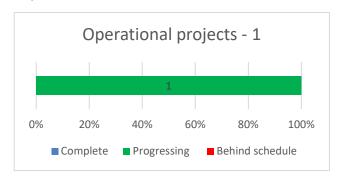
- Collaroy Beach accessible ramp (capital) works complete
- Tidal pools refurbishment (capital) The Clontarf Pool component of this program has been delayed by grant funding negotiations. The Paradise Beach pool project has been delayed by budget prioritisation decisions made in light of the impacts of COVID-19.

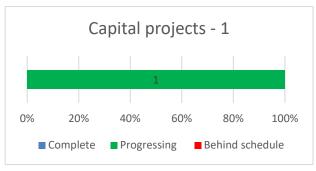
Performance	Target	Result
Rockpools cleaned weekly during summer season and every two weeks outside of summer	95%	98%
Sportsfields mowed weekly in summer playing season and monthly in winter	95%	100%
Results Key: Achieved Approaching < 5% of target B	ehind > 5% off to	arget

Workload	Result
Number of preventative actions by professional lifeguards on patrolled beaches	19,500
Preventative actions are highly seasonal and reflect the increase in beach visitors.	

Children's Services

Project status



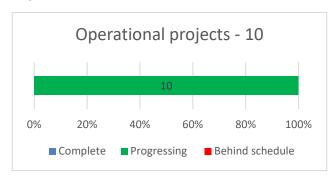


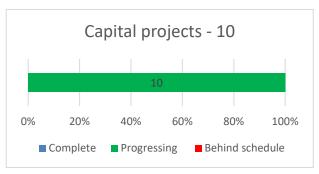
All projects are on schedule for delivery.

weasures		
Performance	Target	Result
No. children attending Long Day Care programs	700	723
No. children attending Family Day Care programs	380	356
There has been a reduction in the number of Family Day Care educators providing services for children. There are also some children who are attending more days than they were previously	,	
No. children attending Preschool programs	100	181
No. children attending Vacation Care programs	350	478
Results Key: Achieved Approaching < 5% of target	Behind > 5% off to	arget

Community Arts and Culture

Project status





All projects are on schedule for delivery.

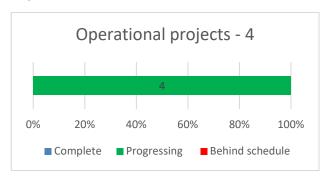
Measures

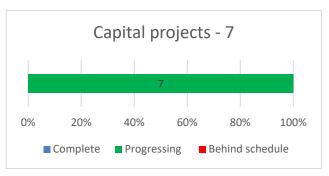
Performance	Target	Result
Community centre bookings	9,270	1,175
NSW Health Orders related to COVID-19 restrictions have meant that only essential services are running.		
Direct services: Meals services	4,500	4,586
Volunteers who actively participate in ongoing programs across Council	650	164

NSW Health Orders related to COVID-19 restrictions have meant that volunteering has been restricted with all programs for bushcare, community development and events paused in June 2021

Library Services

Project status



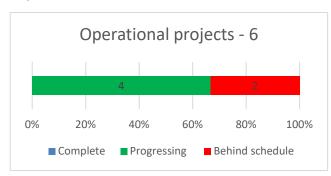


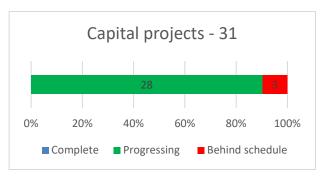
All projects are on schedule for delivery.

Performance	Target	Result
No. library memberships	195,000	195,068
No. youth memberships	36,000	36,348
Results Kev: Achieved Approaching < 5% of target Behind > 5% off target		

Transport Traffic and Active Travel

Project status





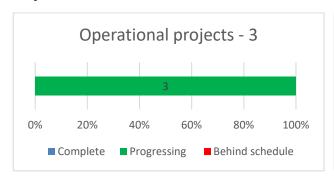
The majority of capital projects are on schedule for delivery. The operational and capital projects behind schedule are:

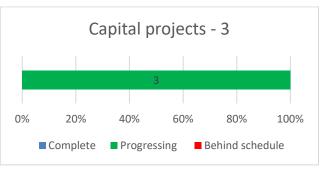
- Develop Transport Plans to support the Transport Strategy (operational) Project delays have been caused by COVID-19 impacting on the Council election timeframe and when plans can be endorsed for public exhibition.
- Smart Parking infrastructure project (operational and capital) The initial procurement strategy has
 been adjusted based on responses to a Request for Quotation. It was based on implementation in a
 limited area only. Instead a Request for Tender will be undertaken which provides capacity for the
 Smart Parking Program to be rolled out across the whole area, over time as funds become available.
 This will provide a better outcome for the community.
- Connecting Communities footpaths program (capital) The Connecting Communities project is behind schedule with delays caused by careful consideration of community engagement in the final design and impacts on engagement timeframes caused by COVID-19.
- Bus stop renewal (capital) As a result of COVID-19 budget impacts, just one bus stop can be replaced this financial year. That bus stop is in Collaroy Plateau and the design is ready for construction. The remaining projects have to be deferred to 2022/23.

Performance	Target	Result
Works on schedule for active travel assets	100%	100%
Road renewals program on schedule	100%	100%
Results Key: ■ Achieved ■ Approaching < 5% of target	■ Behind > 5% off ta	arget

Economic Development, Events and Engagement

Project status





All projects are on schedule for delivery.

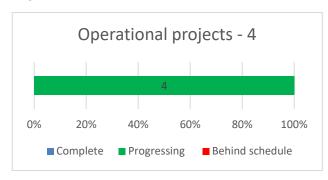
Measures

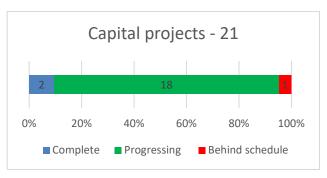
Performance	Target	Result
High impact projects with a Community Engagement Plan	100%	100%
Satisfaction with Council's key community events	80%	95%
Satisfaction with Council's business events	80%	No Data*

No business events were held this quarter in person due to COVID restrictions.

Property and Facilities

Project status





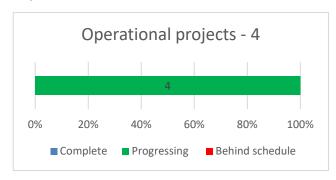
All the operations and the majority of capital projects are on schedule for delivery. The capital projects completed and behind schedule are:

- Clontarf Reserve amenities building (capital) works complete
- North Curl Curl youth public amenities (capital) works complete
- Porters Reserve clubhouse change space (capital) This project will deliver a new change facility and canteen building that will improve opportunities for girls and women to participate in Rugby at Porters Reserve. The initial design work has been completed based on designs supplied by the club. The COVID lockdown has delayed progress, with completion of the works now expected in 2022/23.

Performance	Target	Result
Availability of Council buildings for use by the community	100%	100%
Total visitation to swim centres (Manly and Warringah Aquatic Centres)	184,300	0
Due to COVID-19 Health Orders the swim centres have been closed for the quarter		
Results Key: Achieved Approaching < 5% of target	Behind > 5% off to	arget

Governance and Assurance Services

Project status

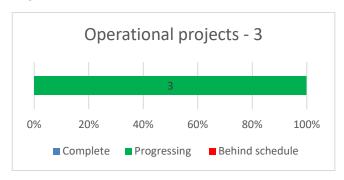


All projects are on schedule for delivery.

Performance	Target	Result
Council meeting minutes finalised and published within three working days of meetings	100%	100%
Council's compliance with corporate governance statutory requirements	100%	100%
Results Key: ■ Achieved ■ Approaching < 5% of target ■	Behind > 5% off ta	arget

Customer Service

Project status



All projects are on schedule for delivery.

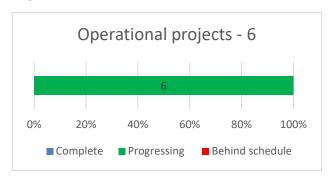
Measures

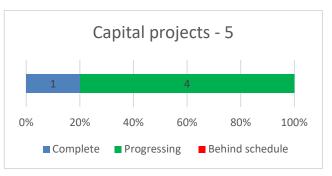
Performance	Target	Result
Calls answered within 30 seconds	80%	91%
Customer satisfaction with customer service calls	85%	98%
Customer satisfaction with online requests	80%	87%
Customer requests conducted online	30%	38%

Workload	Result
No. calls to Customer Service 1300 434 434	42,888
No. counter enquiries and enquiries received by mail, email and online requests	19,853

Corporate Support Services

Project status





All the operational and capital projects are on schedule for delivery. One capital project, Smart Beaches is complete.

Measures

Performance	Target	Result
Correspondence replied to within 10 working days	90%	96%
Operational projects on schedule	80%	91%
Capital projects on schedule	80%	96%
Quarterly, Annual and Statutory Reports submitted to Council on time	100%	100%